

DATE: LOCATION:

TYPE: PROJECT:

OMNI° LOW VOLTAGE ULTRASONIC CEILING SENSOR

CEILING MOUNT OCCUPANCY SENSORS

FEATURES

- IntelliDAPT $^{\circ}$ self-adaptive technology no manual adjustment required
- Superior all-digital ultrasonic (US) minor motion detection
- Non-volatile memory for sensor settings
- 500–2,000 square-foot coverage area (depending on model)
- · Optional relay and photocell control
- · UL and cUL listed
- · California Title 24 compliant
- · Five-year limited warranty













SPECIFICATIONS

CONSTRUCTION

- Casing- rugged, high-impact, injection-molded plastic KJB ABS
- Cycolac (UL-945VA) flame class rating, UV inhibitors
- Color-coded leads are 6" long (152.4 mm)
- 5.0 oz (142g)
- Off-white
- · Green-ultrasonic detection

MOUNTING

- Mounting base provided
- Recommended mounting height: 8ft (2.44m) with a max mounting height of 12ft (3.66m)

ELECTRICAL

- OMNIUS500: 40kHz output
- · OMNIUS2000: 32kHz output
- 24VDC, 33mA (uses UVPP and MP- Series power pack- not included)
- 24VDC active high-logic control signal with short circuit protection and optional dry contact (see RP options)

OPERATIONS

- IntelliDAPT
 - · Auto reset from test setting
 - · Self-adjusting timer
 - · Self-adjusting ultrasonic thresholds
 - Automatic false-ON/false-OFF corrections

CATALOG #:

- Coverage
 - 500–2,000 square feet (depending on model)
- Timer Settings
 - Automatic mode: 8–30 min. (self-adjusts based on occupancy)
 - Test mode: 8 seconds (for an easy check at installation)
- RP Option
 - Relay: N/O + N/C contacts; SPDT; 500 mA rated @ 24VDC; three-wire isolated relay
 - Photocell: adjustable natural-light override ranges from 0 to
 - 100 foot-candles (0-1,000 lux)

OPERATING ENVIRONMENT

- · Indoor use only
- Operating temperature: 32° to 104°F (0° to 40°C)
- Relative humidity (non-condensing): 0% to 95%

CERTIFICATIONS

- · UL and cUL listed
- Product configurations meet federal procurement law requirements under the Trade Agreements Act (FAR 52.225-11).
 See <u>Buy America(n) Solutions</u>.

WARRANTY

• 5 year warranty





DATE: LOCATION:


TYPE: PROJECT:

CATALOG #:

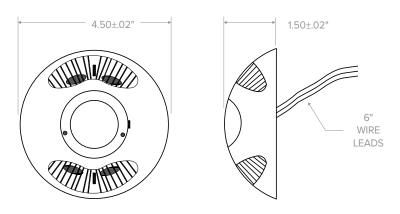
OMNI® LOW VOLTAGE ULTRASONIC CEILING SENSOR

CEILING MOUNT OCCUPANCY SENSORS

ORDERING GUIDE



DIMENSIONS





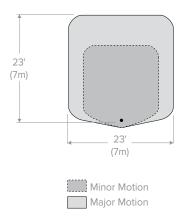
Notes

*Please see Buy American Solutions table above

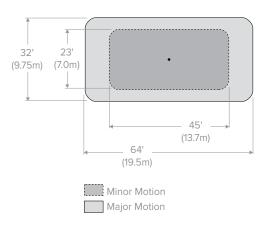
ADDITIONAL INFORMATION

Coverage Patterns

US 500 Range



US 2000 Range







DATE: LOCATION:

TYPE: PROJECT:

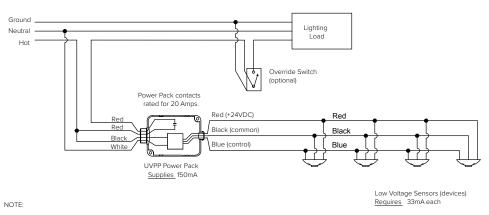
CATALOG #:

OMNI® LOW VOLTAGE ULTRASONIC CEILING SENSOR

CEILING MOUNT OCCUPANCY SENSORS

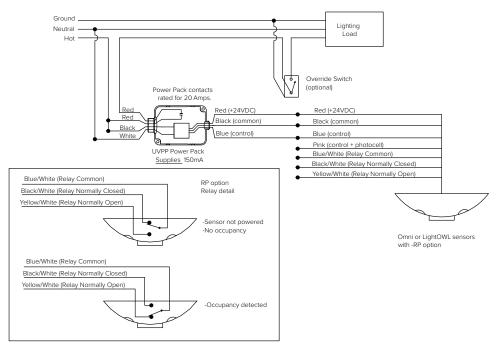
ADDITIONAL INFORMATION (CONTINUED)

Wiring Diagrams



 DO NOT attempt to power more than 4 devices, be it sensors or slave packs, from a single power pack.

1 Circuit with up to 4 Sensors and UVPP



1 Circuit with RP Option Wiring

Pink wire replaces previous gray wire. Units with a gray instead of pink wire should be wired as the pink wire shown in the diagram.





DATE: LOCATION:

TYPE: PROJECT:

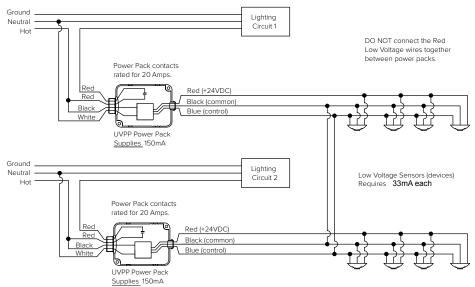
CATALOG #:

OMNI® LOW VOLTAGE ULTRASONIC CEILING SENSOR

CEILING MOUNT OCCUPANCY SENSORS

ADDITIONAL INFORMATION (CONTINUED)

Wiring Diagrams



NOTES:

- 1. Lighting load turns on when at least one sensor detects motion
- DO NOT attempt to power more than 4 devices, be it sensors or slave packs, from a single power pack
 No more than 4 power packs should be connected in this way
 - 2 Circuits with 5 to 8 Sensors